

# Making Cancer History®

Designed differently from other buildings on campus, the Sheikh Zayed Bin Sultan Al Nahyan Building for Personalized Cancer Care fundamentally changes how research is conducted at MD Anderson.

In 2012, MD Anderson launched its ambitious Moon Shots Program—targeted at finding a cure for seven cancers in seven years, to ultimately "make cancer history." MD Anderson leaders recognized that they needed a building that was equally as bold as their desire to revolutionize cancer patient care. Next-generation scientists, emerging technologies, and translational cancer research impel a design solution which reinterprets the laboratory building typology.

At the intersection of the educational, clinical and research campuses, the Zayed Building's image, identity and materiality purposely establish a new modern image for research at MD Anderson. The glass clad tower rises from a sea of lower, brick buildings, and is composed of a central core with four tangential wings. Viewed up close or from a distance, it is clear that the Zayed Building is not research as usual. Its soaring glass towers are uplifting, inspiring and bring hope to those seeking treatment at MD Anderson, and to those Making Cancer History.®

## **Statistics**

#### **PROJECT NAME**

Sheikh Zayed Bin Sultan Al Nahyan Building for Personalized Cancer Care

#### **PROJECT LOCATION**

6565 MD Anderson Boulevard, Houston, TX 77030

## PROJECT OWNER

MD Anderson

## DATE OF COMPLETION 12.09.2014

**TOTAL GROSS SIZE** 172,000 ft<sup>2</sup> | 16,000 m<sup>2</sup>

# TOTAL CONSTRUCTION COST \$160,872,632.00

TOTAL PROJECT COST: N/A

## Contacts

#### **CLIENT**

The University of Texas MD Anderson Cancer Center

#### David J. Bammerlin

Research and Education Facilities P.O. Box 301439 Houston, TX 77230-1439 713.792.2278 dbammerl@mdanderson.org

# SUBMITTER AND ARCHITECT HDR

#### **Brian Kowalchuk**

1000 Lenox Drive Lawrenceville, NJ 08648 609.791.7149 brian.kowalchuk@hdrinc.com

## LABORATORY PLANNER HDR

## **Chuck Cassell**

1001 SW 5th Avenue Suites 1800 & 1900 Portland, OR 97204-1135 503.423.3892 charles.cassell@hdrinc.com

#### **Martin Farach**

1801 Main Street, Suite 1000 Houston, TX 77002 713.335.1991 martin.farach@hdrinc.com

#### **INTERIOR DESIGNER**

Courtney Harper+Partners

## **Courtney Harper**

3801 Kirby Suite 244 Houston, Texas 77098 713.521.7379 courtney@courtneyhp.com

### MEP ENGINEER

E&C Engineers and Consultants, Inc.

### **Don Nye**

1010 Lamar, # 650 Houston, TX 77002 713.580.8800 nye@eceng.com

## STRUCTURAL ENGINEER

Walter P Moore

#### **Muhammad Cheema**

1301 McKinney, Suite 1100 Houston, Texas 77010 713.630.7321 mcheema@walterpmoore.com

## **CIVIL ENGINEER**Walter P Moore

Mike Grossman

1301 McKinney, Suite 1100 Houston, Texas 77010 713.630.7387 mgrossman@walterpmoore.com



## LANDSCAPE ARCHITECT HDR

## **Richard Prakopcyk**

1000 Lenox Drive Lawrenceville, NJ 08648 Phone: 609.791.7237 richard.prakopcyk@hdrinc.com

## LIGHTING DESIGN HDR Tom Lyman

1000 Lenox Drive Lawrenceville, NJ 08648

Phone: 609.791.7160

## CM-AT-RISK J.T. Vaughn

Construction, LLC

## **Danny Thompson**

10355 Westpark Drive Houston, TX 77042 713.984.4131

dthompson@vaughnconstruction.com

## ACOUSTICS Shen Milsom & Wilke LLC Jim Merrill

44 Princeton Hightstown Rd Princeton Junction, NJ 08550 609.716.1900 jmerrill@smwllc.com

## WIND:

Ambient Air Technologies, LLC Chet Wisner

2506 Zurich Drive, Suite 3 Fort Collins, CO 80524 970 482 4748



# **Executive Summary**

In 2012, MD Anderson launched its ambitious Moon Shots Program—targeted at finding a cure for seven cancers in seven years, and ultimately "making cancer history."

## The Research

Next-generation scientists, emerging technologies, and translational cancer research impel a design solution which reinterprets the laboratory building typology. The facility embraces the trend towards multi-disciplinary collaboration in order to accelerate developing treatments and cures. Most importantly, people are at the center: the dedicated researchers from a broad range of scientific fields who ultimately will "make cancer history."

## The Building

The buildings that preceded the Zayed Building had technical support, a solid block, at the center. This building puts people at the center. Why? The essential ingredient of translational research is people; it's about exchanging ideas. The solid rectangular block has been transformed to a tower composed of four slender wings (two office and two lab) with people at the center. The pin-wheel configuration, combined with a glass enclosure, provides natural light throughout all of the components.

## The Living Room

Designed as the building's "living room," the central hub not only contains common core functions and services such as the elevators, stair towers and restrooms, it also contains various gathering spaces, comfortable seating, a variety of work-settings, and food! Infused with technology, the living rooms on different floors are equipped to support different functions and are connected by a communicating stair. The living room effortlessly fosters collaboration.

## Laboratories "Texas-Style"

The lab wings are designed for efficiency (78% net to gross) and flexibility. Independent mechanical systems for each wing feed general and support lab zones—and help to create a 12,000 square-foot lab "module," which can accommodate evolving technologies, changes in program, and easy reconfiguration. 80-feet wide, half the width of a typical lab, natural light penetrates the entire lab. Even laboratory support and specialty labs have windows.

## The Intellectual Engine

Program leaders are co-located together with other program leaders, promoting multi-disciplinary collaboration at the heart of translational research. In earlier facilities, Pls were located with their labs, separated from other talented, dedicated and driven scientists involved with other research programs. With a critical mass of co-located brainpower, the design assembles an "intellectual engine" for change.



## The Next-Generation Scientist

The building is designed for scientists who are now five-years old, Kindergarteners, or even younger. This nextgeneration scientist is likely to be innovative, entrepreneurial and accustomed to technology as an every day tool. This facility can be fit-out to accommodate as-yetunknown programs and technologies, with fluidity between laboratory, clinical, office and support spaces.

## In the Ground in Nine Months

Nine months after selecting the design team, footings were in the ground. HDR, Vaughn Construction and MD Anderson worked together to create an entirely new expedited approval process. Phased delivery and multiple bid packages allowed the building core and shell to be designed and built first. The initial interior fit-out included laboratories, laboratory clinical space, offices, conference and building support spaces.

## **Landmark**

With its prominent location, connecting education, basic and clinical research programs, the building was intentionally designed to be memorable, and completely different from other buildings on campus. From any place on campus, the "crystal" rising from the low-slung brick buildings is visible. The Zayed Building is both an orienting landmark and a symbol of hope.

## What If?

With its prominent location, connecting education, basic and clinical research programs, the building was intentionally designed to be memorable, and completely different from other buildings on campus. From any place on campus, the "crystal" rising from the low-slung brick buildings is visible. The Zayed Building is both an orienting landmark and a symbol of hope.





# Table of Contents

10

The Building

24

**Traditional to Translational** 

28

The Site

32

Sustainability

36

Achieving the Vision

38

**Next-Generation Scientists** 

40

What If?

The concept of two office towers and two lab towers connected via a central hub was a significant departure from previous lab designs. That feature has done more to foster collaboration than other concepts we have tried.

David J. Bammerlin, P. E. AVP, Research & Education Facilities MD Anderson



# The Building

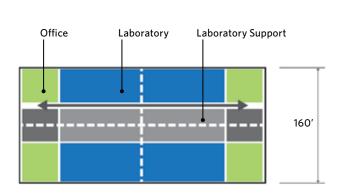
## A Building as Bold as the Science

In order to reach the goal of providing personalized therapy as standard practice within five years, leaders of MD Anderson recognized that they needed a building that was equally as bold as their desire to revolutionize cancer patient care. Designed differently from other buildings on campus, the Sheikh Zayed Bin Sultan Al Nahyan Building for Personalized Cancer Care fundamentally changes how people will work.

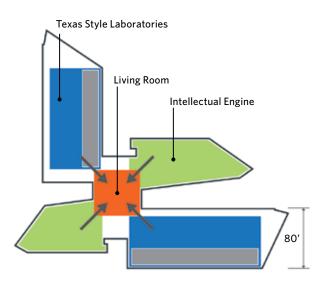
## **People at the Center**

The solid rectangular block of a typical research facility has been transformed to a tower composed of four slender wings, like a pin-wheel, with people at the center, and two office wings and two lab wings. Why? The essential ingredient of translational research is people. And specifically, it's about people from different disciplines and programs exchanging ideas.




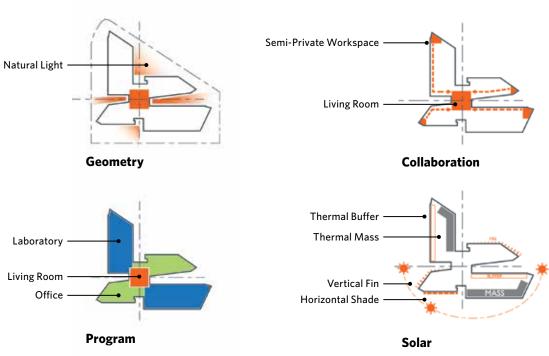


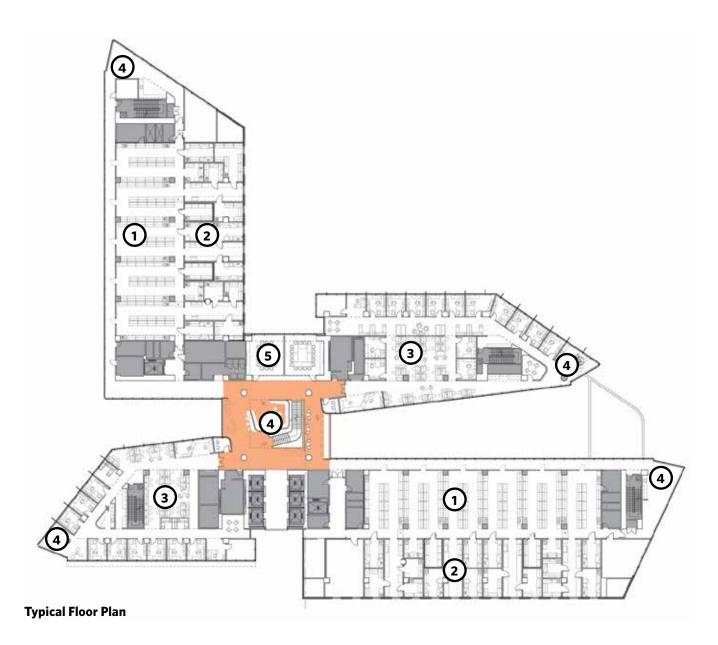
**Previous Research Model** 



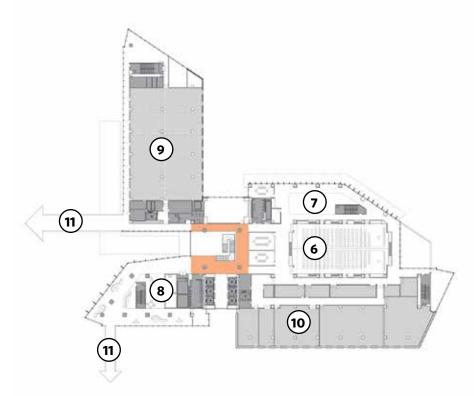
The Zayed Building - New Research Model







- Laboratory
   Laboratory Support
- 3. Office
- 4. Collaboration Hub
- 5. Conference



- 6. Conference Center
- 7. Conference Center Break-out
- 8. Grab-n-go Cafe
- 9. Shell Space
- 10. Mechanical
- 11. Bridge Connections
- 12. Lobby
- 13. Staff Lockers / Bike Storage
- 14. Facilities Management
- 15. Sterilization
- 16. Loading Docks

## **Second Floor Plan**



**Ground Floor Plan** 

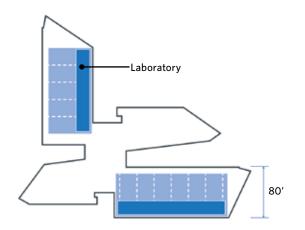




## Laboratories "Texas-Style"

Laboratory wings are vast, and hugely efficient, with a 78 percent net to gross ratio. Labs are also completely flexible, with independent mechanical systems and a zone of robust utilities for specialty and support labs. In essence, the 12,000 square-foot space is, in its entirety, the lab "module." Designed to accommodate changes in technologies, as well as changes in program, a lab wing could easily be fit out for computational labs—such as genomics or proteomics, essential to personalized medicine—or even offices.

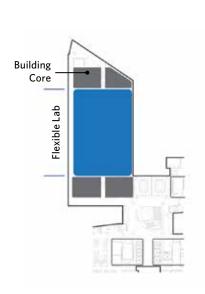
Lab wings are 80-feet wide—about half the width of a typical rectangular lab block—allowing sunlight to penetrate the entire lab. Full-height glass walls along labwing corridors allow researchers a casual connection to other researchers, providing plenty of opportunities for interaction and collaboration, while unobstructed views to and from the laboratories enhance safety and security. The open laboratory wings are designed with clear separation of flows, and are easily reconfigured.





Fully-open labs
with limited fixed
components support
and promote the 21st
century science taking
place in the building.
Flexibility, adaptability
and mobility are key
to how research will
be accomplished in
the future.

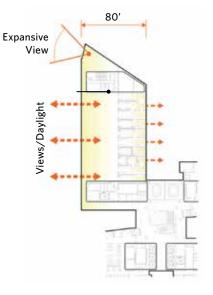
Jeff Ellard Manager Facilities Planning, Design & Construction MD Anderson



Semi-private
Workspace

Staff
Movement

Service
Movement



**Texas Style Lab** 

**Separated Circulation** 

**Healthy Environment** 



"One professor...did not want to move as he was convinced that his assigned bench space was not adequate. Two weeks after the move, he could not have been happier. He specifically noted the ease and convenience of the lab configuration. To quote, 'I didn't want to move. I didn't think it would work. I was WRONG.'

#### Pam Jones

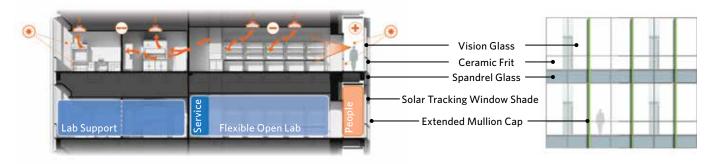
Department Administrator Experimental Radiation Oncology MD Anderson

## **Specialty and Support Labs**

A "ghost corridor" separates the open, general labs from the specialty and support labs, and separates people and samples flows. In response to a study evaluating the amount of time people spend in various spaces, lab support spaces are designed as comfortable destinations, and not treated as "leftover" space. Typically, with support spaces buried in the center of the lab block, these spaces were dark and isolated. In a break from convention, laboratory support spaces here were pulled out of the center and located along exterior walls, with windows providing natural light and views to the outdoors. Designed to be comfortable, accessible, and near other populated spaces, the support labs are part of the overall lab in which researchers can see and be seen. Maximizing visibility also increases safety.







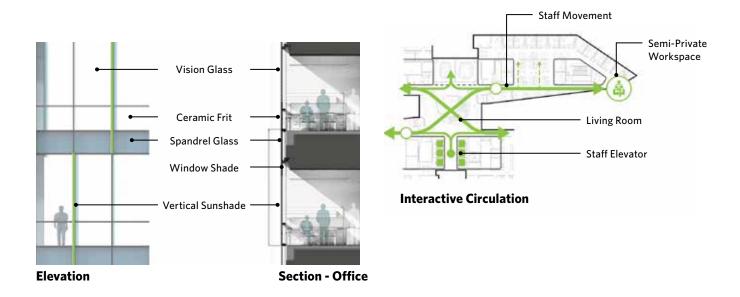
Section - Lab, Lab Support and Mechanical

**Elevation** 



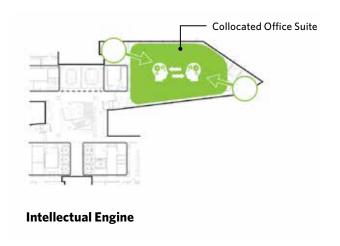
"My team has been incredibly fortunate to benefit from the innovative open floor laboratory concept...It ensures that our cancer fighting trainees have an opportunity to collaborate without impediments and walls, and fosters a welcoming spirit to newcomers in the building... Having moved from an older building within the campus, I can see the effects the new building has had on productivity and motivation..."

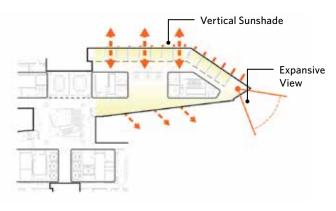
Anirban Maitra Professor, Pathology Director of Pancreatic Cancer Program MD Anderson



## **The Intellectual Engine**

Scientists from various disciplines are co-located in office "neighborhoods," promoting interdisciplinary research, knowledge transfer and an exchange of ideas. In a departure from traditional research at MD Anderson, program leaders are co-located together with other program leaders. In the past, these leaders would have been located with their teams, away from leaders of other programs; often in separate buildings. The office neighborhoods are based on the same module as the laboratories, and are also easily reconfigured. Various types of work settings abound, from niches for solitary, concentrated work, to "war rooms" with white boards and technology hook-ups for brain-storming sessions. The intellectual engine that will drive research towards cures for cancer is comprised of smart, dedicated and driven researchers willing to reach beyond their disciplines to collaborate and find new and innovative treatments. We know that getting out of your own group is essential to innovation.



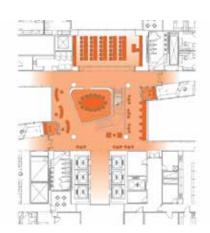


**Healthy Environment** 

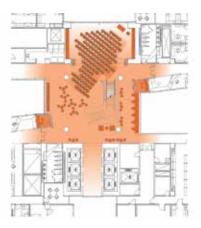








**Team Hub** 




**Neighborhood Meeting** 

## **The Living Room**


The central hub on each floor is designed as a "living room," containing common core functions and services such as elevators, stair towers and restrooms, as well as various gathering spaces with comfortable and moveable furniture, various work-settings, and food! Living rooms on different floors are furnished and equipped differently, to support different functions; however, all

are colorful, well-lit, and technologically robust, with views to the rest of the building and to the campus. An attractive, open communicating stair ties these vertically-distributed destinations together, and encourages scientists on different floors to interact with one another. The living room has become a new kind of destination that encourages collaboration by effortlessly bringing people together.



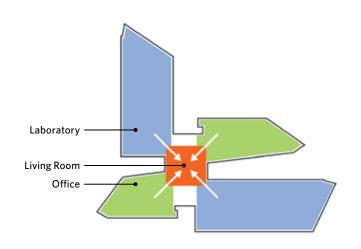
The Zayed Building creates a very calm atmosphere with an abundance of natural light and bright colors. Great for concentrated thinking and interacting with colleagues.

**Dr. Kathy Mason** *Experimental Radiation Oncology MD Anderson* 

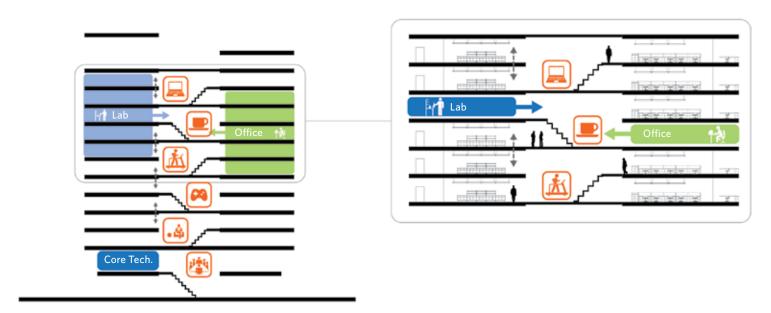


# Traditional to Translational

Accelerating the transformation of science and clinical research into cures for cancer requires a program built on a multi-dimensional platform, bringing together advances in research, education and healthcare including new strategies for novel therapies using preclinical models. In order to find cures, and to benefit patients as quickly as possible, the strategic master plan addresses MD Anderson's capacity for clinical genomics, proteomics and immune profiling, as well as infrastructure for massive data analytics and big data capabilities. However, satisfying technological requirements is not enough; the comprehensive master plan focuses equally on the patient experience, which is at the heart of MD Anderson's mission to eradicate cancer. Connectivity at many scales is important to the success of the facility.



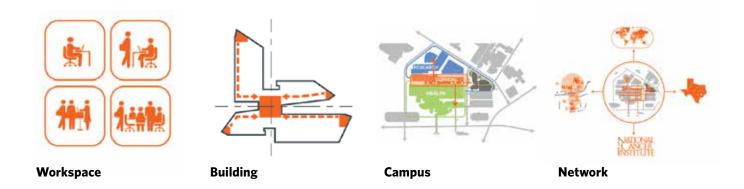




**Translational Research** 

**Living Room** 

25



## **Team Interaction**

Workspaces are designed as "work settings" to accommodate individual, concentrated work as well as collaborations with another person, a small group, or even an entire team. With flexibility inherent in the workplace, scientists and faculty engage across disciplines—a critical component to innovation.

## **Heart Synergy**

In order to get to a laboratory or an office, a person walks through the shared core space on that floor; possibly walking up the communicating stair to another floor. By distributing different types of destination spaces on different floors to create a "vertical spine," researchers are encouraged to interact with researchers working on entirely different floors.

## **Destinations**

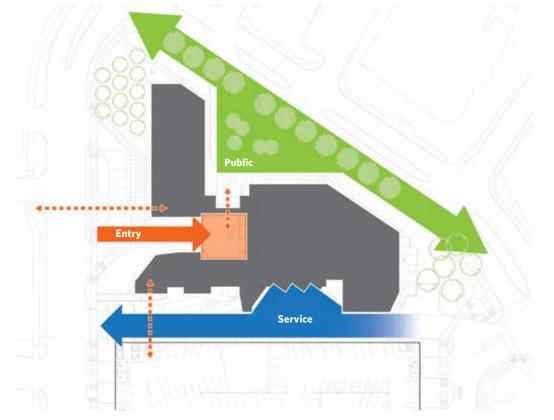
Part of the strategy to foster interaction on campus is to distribute destinations at the public "green level" along regularly-traveled paths. For example, this building does not have a largescale cafeteria; instead, occupants walk to a different building nearby. However, the building does have conference and training facilities available to the entire campus, attracting researchers and visitors from all disciplines and programs.

## Integration

This new facility is a critical part of the campus, and integral to the new master plan now being implemented. In addition, through educational outreach programming and using new communications technologies, scientists and faculty are part of a larger network—a community of scientists and faculty around the globe working to eradicate cancer.



## The Site



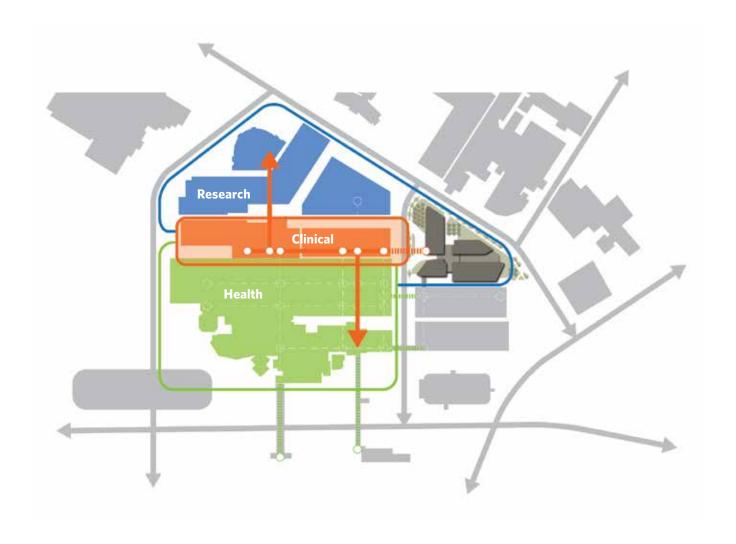


**Site Plan** 

## **Context**


The building form and massing fits the triangular configuration of the site as an assemblage of components, each responding to its specific relationship to the site. Between wings, open space and pocket parks welcome the community—a public aspect of a building that is mostly, by necessity, carefully controlled. Service entrances are discretely located, with the "public" side facing the campus, creating an edge to the campus and defining a new gateway. The glass façade not only welcomes faculty and visitors to the campus but provides views to and from the building; its soaring and reflective presence a landmark on campus and to the surrounding community.



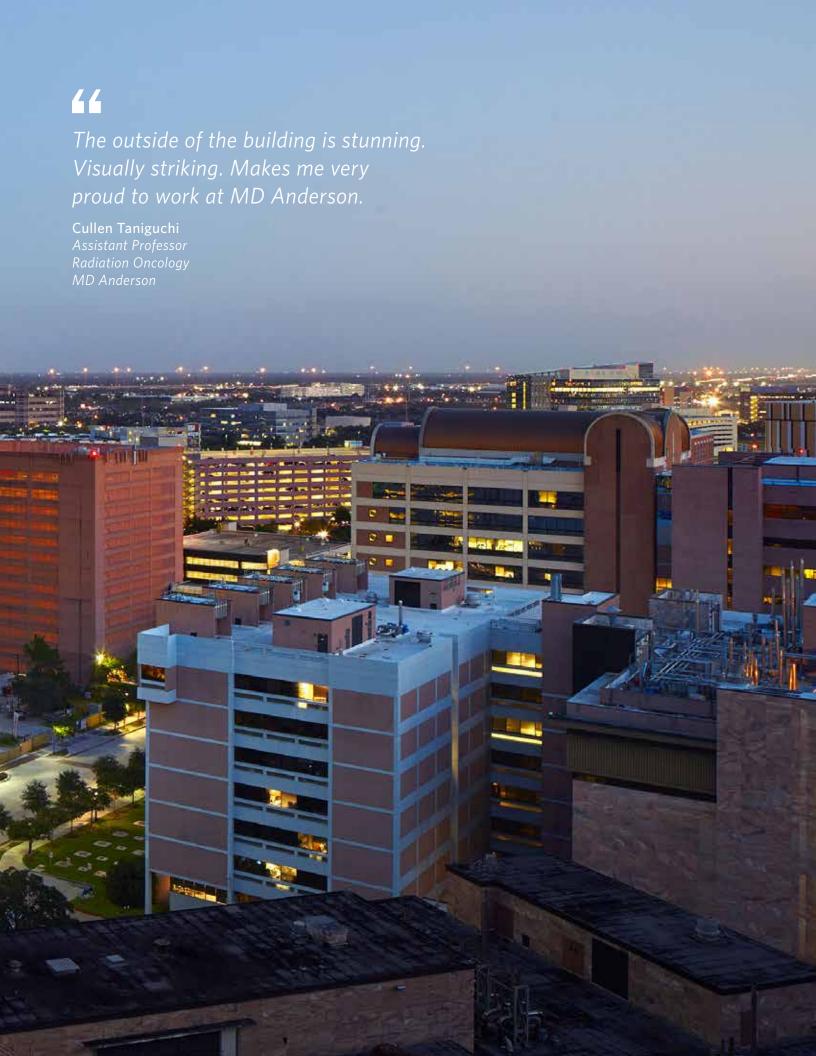


## **Landmark**

At the intersection of the educational, clinical and research campuses, its image, identity and materiality purposely establish a new modern—and memorable—image for research at MD Anderson. Clearly a departure from the mostly brick buildings comprising MD Anderson, the "crystal" tower is visible from any place on campus—an orienting landmark. Without research, there can be no change in clinical care. With an uplifting image that not only celebrates the transition to translational medicine, but also literally and figuratively brings education, clinical and basic sciences together, the Zayed Building fundamentally changes how research is done at MD Anderson, inspires, and creates a sense of hope—all targeted to meet MD Anderson's mission to "make cancer history."







# Sustainability

Heat Recovery -

Innovative HVAC Control Systems -

Aircuity -

Narrow, Naturally Lit Floorplate



Condensate Water Reclamation



**Locally Sourced Materials** 



**Construction Waste Management Program** 



## 44

We are enjoying the latest technology in the video-capable phone system, the centrally controlled HVAC, and the heatsensitive shades. It seems as if every design detail was carefully planned and executed to provide us with the optimum environment for lab-based research.

# Pam Jones Department Administrator Experimental Radiation Oncology MD Anderson



Building a glass tower in Houston required thoughtful planning. Each facade is "solar-tuned" in accordance with its solar orientation, including shading "fins," the type of glass, and how it is installed. Shared spaces, such as the glass connecting corridors and destination work areas, are equipped with solar-tracking automatic shades to control heat gain. Further, by zoning open and support laboratory areas, and by separating lab and office functions into two towers, each can be designed for maximum efficiency and reduced energy consumption.

Components of the sustainability strategy include:

- Brownfield development of urban site
- Bicycle storage lockers and showers
- Alternative transportation with no additional parking
- Mass transit access
- Aircuity Beta site
- Narrow floor plates for natural light penetration
- Abundance of natural light with minimal solar heat gain
- High-performance glass facades in compliance with ASHRAE 90.1
- Vertical and horizontal solar tracking shading systems
- Separate zones for general and specialty labs for optimized independent mechanical systems
- Laboratory HVAC equipment with robust energy reduction and recovery system
- Innovative use of HVAC controls
- Low VOC building materials
- High percentage of building materials locally sourced
- Irrigation water through condensate water reclamation program



# Achieving the Vision

## **Largest Single Donation**

The Khalifa Bin Zayed Al Nahyan Foundation gave MD Anderson the largest donation in MD Anderson's history, giving it the funding to move full-speed ahead with its mission to be the world's leader in personalized cancer care. This also gave the design team the responsibility to shepherd the design to meet MD Anderson's and the Zayed family's expectations, including an accelerated schedule.

## In the Ground in Nine Months

The facility was designed and constructed on a fast-track schedule. From the start, the design team included the construction manager, architect, engineers and MD Anderson. This lean core group was empowered to make decisions quickly. The singular vision unified the team and pushed them to design and build the facility using a hyper fast-track delivery model. Nine months after MD Anderson selected the design team, footings were in the ground. Delivery was phased and included multiple bid packages. The building core and shell was designed and built first, with an initial interior fit-out including two floors of laboratories, one floor of clinical laboratory space, as well as office, conference and building support spaces.




## **A New Accelerated Process**

Accomplishing this meant that MD Anderson had to radically—completely—change their usual design and building processes. MD Anderson heeded the advice of HDR and Vaughn Construction, the CM, and fostered a collaborative approach to design by changing their interim design review process. The typical design review process for MD Anderson was a six to eight week process in which 30-50 people independently reviewed design progress documents and provided comments back to the AE team. MD Anderson understood this project could not accommodate this review process. Instead, HDR and Vaughn held design reviews for a particular discipline in which stakeholders reviewed progress and made decisions together, saving five to six weeks for each design milestone. Ultimately, the Guaranteed Maximum Price Proposal was submitted on schedule.

## **A New Procurement Model**

The Zayed Building's exterior skin is all glass. The conventional method of designing the exterior skin and then having it bid would take too long. As a solution, Vaughn proposed a design-assist procurement model: The design team would establish general design performance criteria, glazing module sizes and aluminum mullion shapes, and Vaughn would solicit design-assist proposals from qualified glazing contractors to complete the design, fabricate and install the curtain wall system. As a result, the curtain wall design was completed and fabrication of a unitized system begun just as the structural frame was being constructed.



# Next-Generation Scientists

Aiming to accommodate unforeseen change, the designers had to consider a broad spectrum of the ways that people work, and in particular, they needed to consider the next-generation scientist who would likely be innovative, entrepreneurial and accustomed to technology as an every day tool. To this end, the building promotes a "work anywhere, everywhere" work culture.



Having the opportunity to work in the building makes me excited to come in to work every morning. It really is a beautiful setting in which we can do our research.

Vincent Bernard Pagan Graduate Research Assistant Pathology Research MD Anderson

## **A Vibrant Workplace**

Throughout the facility, an interactive and vibrant work environment fosters collaboration, and helps scientists accomplish their goals. The design features a variety of work settings, giving people choices. These choices include the dynamic central hub as well as quiet zones, and access to advanced technologies. Creating a buzz in the workplace, where people are seen in a variety of work activities, is important now, and continues to be as the next generation enters the workforce.

## **Embracing Change**

With people relying more and more on mobile communication technologies, they will use the workplace as a place to meet, and not so much as a place to work alone. The design encourages both formal and informal aspects of the workplace to establish a more social atmosphere in which the excitement of scientific discovery will be felt throughout. Further, groups were not assigned to the new building. Rather, it became an internal competition, in which groups who wanted to be there vied for the space. The researchers who occupy the building embrace change and are motivated to try something new.





## hdrinc.com

We practice increased use of sustainable materials and reduction of material use.

© 2016 HDR, all rights reserved.